# Cowry Daily Market Insight 10 May 2024

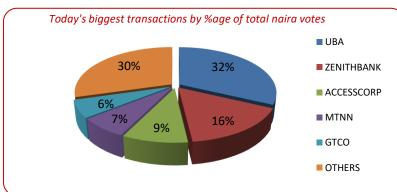
MPR: 24.75%

Mar'24 Inflation Rate: 33.20% FY 2023 Real GDP: 2.74%

Market Bears Prevail as NGX-ASI Skids by 0.02%; Naira Slips to ₩1,466.31/\$ in Official Market....

The week wrapped up on a bearish note as the NGX All-Share Index declined by 0.02%, settling at 98,233.76 points. It was a fierce tug-of-war between the bears and bulls, but the bears seemed to have clinched victory as trading activity witnessed a sharp decline. Total volume and value plummeted by 49.09% and 54.86% to 344.38 million units and N7.52 billion, respectively, resulting in a market capitalization dip of N8.34 billion to N55.56 trillion. The market's performance across various sub-sectors displayed a mixed bag of results. While the Banking and Industrial Goods sectors enjoyed modest gains of 0.53% and 0.01% respectively, the Insurance, Consumer Goods, and Oil/Gas sectors experienced losses of 1.82%, 0.29%, and 0.33% respectively. Despite the overall dip, the total deals for the day managed to inch up slightly by 0.97% to 8,497 trades. In the individual stock arena, HONEYFLOUR, GUINEAINS, INTENEGINS, TANTALIZER, and TIP stole the show as the top five advancers, boasting impressive share price gains of +9.97%, +9.68%, +9.63%, +9.52%, and +9.00% respectively. Conversely, the losers' chart was led by MANSARD (-10.00%), PZ (-9.90%), ETERNA (-9.90%), MCNICHOLS (-9.00%), and ABCTRANS (-8.45%), all witnessing significant share price depreciations. UBA emerged as the day's most traded security in terms of volume and value, with 90.12 million units worth N2.41 billion exchanging hands in 947 trades.





MARKET STATISTICS	CLOSE	PREVIOUS	TODAY'S%	YID%
All Share Index (ASI)	98,233.76	98,255.72	(0.02)	31.375
Deals	8,497	8,415	0.97	
Volume (millions)	344.38	676.42	(49.09)	
Value (₦' Millions)	7,521.73	16,664.16	(54.86)	
Market Cap (₩' billions)	55,561.70	55,570.05	(0.02)	35.790
				•

SECTORED INDICES	CLOSE	PREVIOUS	TODAY'S % $\Delta$
NGX BANKING	835.93	831.53	0.53
NGX INSURANCE	381.55	388.64	-1.82
NGX CONSUMER GOODS	1,548.09	1,552.62	-0.29
NGX OIL/GAS	1,259.69	1,263.88	-0.33
NGX IND	4,690.97	4,690.43	0.01
Source: NGX Cowry Research			

TENOR	NIBOR as @ 10/05/2024	NIBOR as @ 09/05/2024	PPT
Overnight	29.3900	28.5800	0.81
1 Month	23.2100	23.0000	0.21
3 Months	24.1400	23.7100	0.43
6 Months	25.2900	24.7500	0.54

Source: FMDQ

TENOR	NITTY as @ 10/05/2024	NITTY as @ 09/05/2024	PPT
1Month	17.9200	18.3800	-0.46
3 Months	18.1700	18.0200	0.15
6 Months	20.2300	20.1000	0.13
12 Months	25.2700	24.8400	0.43

Source: FMDQ

Bond Name	Maturity (Years)	Bid Price	Daily $\Delta$	Offeryield	Yield YTD PPT Δ
16.29% FGN MAR 2027	10	95.28	0.00	18.46%	0.054
12.50% FGN MAR 2035	15	70.67	0.00	18.95%	0.040
16.25% FGN APR 2037	20	88.38	0.00	18.65%	0.032
12.98% FGN MAR 2050	30	73.82	-0.38	17.65%	0.016

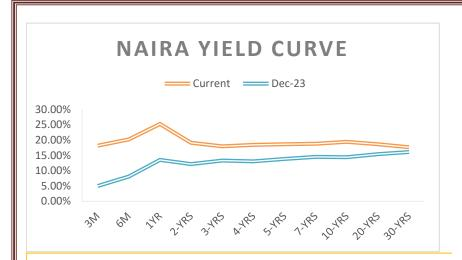
Source: FMDQ

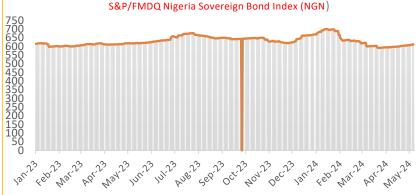
EurobondName	Maturity (Years)	Bid Price	Daily Δ	Offer Yield	Yield YTD PPT Δ
6.50 NOV 28, 2027	10	93.26	0.00	8.76%	-0.005
7.69% FEB 23, 2038	20	80.32	0.01	10.41%	0.003
7.62% NOV 28, 2047	30	76.37	0.04	10.31%	0.004

Source: FMDQ



# Cowry Daily Market Insight 10 May 2024





Source: S&P Dow Jones Indices, Cowry Research

USD/NGN Exchange Rate	10/05/2024	Previous	Daily %
I&E FX	₩1,466.31	₩1,459.73	0.45%
Parallel	₩1,425	₩1,418	0.49%

Major Currencies & Commodities	10/05/2024	Daily %	Yearly %
EURUSD	1.0766	-0.14%.	-1.34%.
GBPUSD	1.251	-0.13%.	0.02%
USDZAR	18.4723	0.03%	-3.78%.
USDEGP	47.4029	0.00%	53.65%
Crude Oil, \$/bbl	79.359	0.12%	12.26%
Brent, \$/bbl	83.931	0.06%	11.98%
Natural Gas, \$/MMBtu	2.290	-0.49%.	4.56%
Coal, \$/T	143.95	-1.47%.	-13.78%.
Gold, \$/t.oz	2361.83	0.65%	17.22%
Wheat, \$/Bu	649.63	1.90%	3.49%
Palm Oil, MYR/T	3810	-0.52%.	5.75%
Cocoa, \$/T	8401.74	1.20%	159.06%

## **Money Market**

In the money market, NIBOR rates increased across the board for all maturity gauges. The Overnight, 1-month, 3-month, and 6-month NIBOR increased by 0.81%, 0.21%, 0.43%, and 0.54%, respectively. However, key money market rates such as the open repo rate (OPR) and overnight lending rate (OVN), nosedived to conclude at 28.00% and 28.63%, respectively.

NITTY traded higher for most tenor buckets. The average secondary market yield on Nigerian Treasury Bills cleared lower by 24-basis points, to close at 21.41%.

#### **Bond Market**

In the secondary market for FGN Bonds, trading activity was slightly on the bearish side. However, the average yield stayed muted at 18.61% despite yield expansion of 0.09% and 0.04% in the MAR-50 and FEB-31 FGN paper.

In the sovereign Eurobonds market, the average yield held steady at 9.69%, balancing yield reductions in certain maturities with expansions in others.

## Foreign Exchange Market

In the foreign exchange market, the Naira depreciated against the dollar by 0.45% to close at \\1,466.31 per dollar in the official market. In the parallel market, the Naira closed at \\1,425 against the US dollar.

## **Global Commodity Market**

At 3:30 p.m. GMT+1, oil prices experienced an increase, with the Brent crude rising by 0.06% to trade at \$83.93 per barrel, and the West Texas Intermediate (WTI) crude oil also increasing by 0.12% to trade at \$79.36 per barrel

 $Source: FMDQ, Trading\ Economics, Oil Price.com, S\&P\ Dow\ Jones, Cowry\ Research$ 



# Cowry Daily Market Insight 10 May 2024

Corporate Bond Issuer	Description	Issue Date	Maturity Date	Coupon (%)	Yield (%)	Daily $\Delta$
11.25 DANGCEM IA 30-MAY-2024	11.25 DANGCEM IA 30-MAY-2024	26-May-21	30-May-24	7.92	27.15	-0.03
11.10 FLOURMILLS IIIB 27-FEB-2025	11.10 FLOURMILLS IIIB 27-FEB-2025	27-Feb-20	27-Feb-25	16.19	23.62	-0.40
13.00 LAPO MFB II 30-MAR-2025	13.00 LAPO MFB II 30-MAR-2025	30-Mar-20	30-Mar-25	13.85	20.48	-0.21
12.50 DANGCEM I 30-APR-2025	12.50 DANGCEM I 30-APR-2025	24-Apr-20	30-Apr-25	15.66	21.84	-0.03
12.50 UNICAP I 28-MAY-2025	12.50 UNICAP I 28-MAY-2025	28-May-20	28-May-25	11.87	23.04	-0.93
13.50 PAPF SPV I 27-Jul-2025	13.50 PAPF SPV I 27-Jul-2025	27-Jul-22	27-Jul-25	15.03	20.74	0.01
15.75 UNION II 3-SEP-2025	15.75 UNION II 3-SEP-2025	07-Sep-18	03-Sep-25	14.38	19.91	0.01
16.25 STERLING INV. II 6-OCT-2025	16.25 STERLING INV. II 6-OCT-2025	05-Oct-18	06-Oct-25	16.72	22.10	0.01
16.50 WEMA FUNDING SPV II 12-OCT-2025	16.50 WEMA FUNDING SPV II 12-OCT- 2025	12-Oct-18	12-Oct-25	16.78	22.12	0.01
6.25 CORO MB SPV I 30-NOV-2025	6.25 CORO MB SPV I 30-NOV-2025	30-Nov-20	30-Nov-25	15.44	20.63	0.01
5.50 FLOURMILLS IV A 15-DEC-2025	5.50 FLOURMILLS IV A 15-DEC-2025	14-Dec-20	15-Dec-25	14.05	19.22	0.00
7.00 CARDINAL SPV I 30-DEC-2025	7.00 CARDINAL SPV I 30-DEC-2025	30-Dec-20	30-Dec-25	12.36	20.18	-0.16
8.50 FSDH SPV PLC IA 16-FEB-2026	8.50 FSDH SPV PLC IA 16-FEB-2026	16-Feb-21	16-Feb-26	14.09	19.20	0.00
8.00 FSDH SPV PLC IB 16-FEB-2026	8.00 FSDH SPV PLC IB 16-FEB-2026	16-Feb-21	16-Feb-26	14.09	19.20	0.00
13.00 MECURE SPV PLC I 31-MAR-2026	13.00 MECURE SPV PLC I 31-MAR-2026	31-Mar-21	31-Mar-26	15.76	21.63	0.01
14.5 FLOURMILLS I 9-MAY-2026	14.5 FLOURMILLS I 9-MAY-2026	09-May-23	09-May-26	14.48	20.13	0.01
12.50 DANGCEM IB 30-MAY-2026	12.50 DANGCEM IB 30-MAY-2026	26-May-21	30-May-26	14.15	19.18	0.00
15.50 ACCESS BANK 23-JUL-2026	15.50 ACCESS BANK 23-JUL-2026	23-Jul-19	23-Jul-26	15.95	21.24	0.01
13.50 MTNN IA 30-SEP-2026	13.50 MTNN IA 30-SEP-2026	30-Sep-22	30-Sep-26	14.19	19.30	0.00
13.50 SUNDRY SPV PLC I 15-DEC-2026	13.50 SUNDRY SPV PLC I 15-DEC-2026	15-Dec-21	15-Dec-26	14.20	19.59	0.01
14.25 EAT & GO FINANCE SPV 17-DEC-2026	14.25 EAT & GO FINANCE SPV 17-DEC- 2026	17-Dec-19	17-Dec-26	15.61	21.18	0.01
11.85 DANGCEM IIA 30-APR-2027	11.85 DANGCEM IIA 30-APR-2027	27-Apr-22	30-Apr-27	14.40	20.30	-0.01
14.30 AXXELA I 20-MAY-2027	14.30 AXXELA I 20-MAY-2027	20-May-20	20-May-27	15.77	20.97	0.00
14.00 ACSP I 15-JUN-2027	14.00 ACSP I 15-JUN-2027	15-Jun-22	15-Jun-27	16.45	21.55	0.00
12.00 NOVAMBL SPV I 23-JUL-2027	12.00 NOVAMBL SPV I 23-JUL-2027	23-Jul-20	23-Jul-27	17.60	23.14	0.00
15.00 UNICAP II 14-SEP-2027	15.00 UNICAP II 14-SEP-2027	14-Sep-22	14-Sep-27	15.74	21.02	0.00
7.20 NMRC III 2-NOV-2027	7.20 NMRC III 2-NOV-2027	02-Nov-20	02-Nov-27	16.54	21.67	0.00
16.00 VIATHAN (GTD) 14-DEC-2027	16.00 VIATHAN (GTD) 14-DEC-2027	15-Dec-17	14-Dec-27	14.12	19.18	0.00

www.cowryasset.com



Corporate Bond Issuer	Description	Issue Date	Maturity Date	Coupon (%)	Yield (%)	Daily ∆
6.25 FLOURMILLS IV B 14-DEC-2027	6.25 FLOURMILLS IV B 14-DEC-2027	14-Dec-20	14-Dec-27	15.63	20.50	0.00
7.50 BUACEM I 30-DEC-2027	7.50 BUACEM I 30-DEC-2027	30-Dec-20	30-Dec-27	14.13	19.18	0.00
17.00 ARAD I 13-JAN-2028	17.00 ARAD I 13-JAN-2028	13-Jan-23	13-Jan-28	17.00	19.42	-0.01
13.00 MTN COM PLC I 5-MAY-2028	13.00 MTN COM PLC I 5-MAY-2028	05-May-21	05-May-28	14.23	19.87	0.00
13.50 DANGCEM IC 30-MAY-2028	13.50 DANGCEM IC 30-MAY-2028	26-May-21	30-May-28	15.32	19.64	0.00
15.50 C&I LEASING II 3-JUN-2028	15.50 C&I LEASING II 3-JUN-2028	03-Jun-21	03-Jun-28	15.79	20.90	0.00
14.50 CERPAC-SPV III 15-JUL-2028	14.50 CERPAC-SPV III 15-JUL-2028	10-Sep-21	15-Jul-28	16.54	21.85	-0.01
16.00 SUNDRY SPV PLC II 23-OCT-2028	16.00 SUNDRY SPV PLC II 23-OCT-2028	23-Oct-23	23-Oct-28	16.00	20.30	-0.01
13.30 ARDOVA PLC IA 12-NOV-2028	13.30 ARDOVA PLC IA 12-NOV-2028	12-Nov-21	12-Nov-28	14.66	19.76	0.00
13.25 EAT & GO FINANCE SPV 8-MAR-2029	13.25 EAT & GO FINANCE SPV 8-MAR-2029	08-Mar-22	08-Mar-29	16.43	22.14	-0.01
12.85 PRESCO PLC 5-APR-2029	12.85 PRESCO PLC 5-APR-2029	05-Apr-22	05-Apr-29	15.48	21.12	0.00
12.35 DANGCEM IIB 30-APR-2029	12.35 DANGCEM IIB 30-APR-2029	27-Apr-22	30-Apr-29	15.91	19.93	0.00
16.20 UNION III 27-JUN-2029	16.20 UNION III 27-JUN-2029	27-Jun-19	27-Jun-29	18.16	22.23	0.00
12.75 DANGIFP IA 19-JUL-2029	12.75 DANGIFP IA 19-JUL-2029	19-Jul-22	19-Jul-29	16.67	20.76	0.01
14.50 GERP   28-JUL-2029	14.50 GERP   28-JUL-2029	28-Jul-22	28-Jul-29	16.28	22.18	-0.01
14.90 NMRC I 29-JUL-2030	14.90 NMRC I 29-JUL-2030	29-Jul-15	29-Jul-30	14.86	19.80	0.00
10.00 TSL SPV I (GTD) 6-OCT-2030	10.00 TSL SPV I (GTD) 6-OCT-2030	06-Oct-20	06-Oct-30	15.96	21.74	0.00
6.25 FBNQ MB SPV II 16-DEC-2030	6.25 FBNQ MB SPV II 16-DEC-2030	16-Dec-20	16-Dec-30	15.96	20.61	0.03
8.50 FIDELITY I 7-JAN-2031	8.50 FIDELITY I 7-JAN-2031	07-Jan-21	07-Jan-31	15.97	20.62	0.03
17.00 PRIMERO BRT-SPV 27-OCT-2031	17.00 PRIMERO BRT-SPV 27-OCT-2031	24-May-19	27-Oct-31	17.80	22.25	0.02
12.75 MTN COM PLC II 4-NOV-2031	12.75 MTN COM PLC II 4-NOV-2031	04-Nov-21	04-Nov-31	15.96	20.61	0.03
13.65 ARDOVA PLC IB 12-NOV-2031	13.65 ARDOVA PLC IB 12-NOV-2031	12-Nov-21	12-Nov-31	15.62	20.48	0.00
13.00 GPC SPV PLC (GTD) 23-NOV-2031	13.00 GPC SPV PLC (GTD) 23-NOV-2031	23-Nov-21	23-Nov-31	15.53	19.71	0.00
13.25 PAT SPV PLC (GTD) 2-FEB-2032	13.25 PAT SPV PLC (GTD) 2-FEB-2032	02-Feb-22	02-Feb-32	15.91	20.02	0.00
13.00 DANGCEM IIC 30-APR-2032	13.00 DANGCEM IIC 30-APR-2032	27-Apr-22	30-Apr-32	16.61	20.84	0.00
13.00 DANGCEM IIC 30-APR-2032	13.00 DANGCEM IIC 30-APR-2032	19-Jul-22	19-Jul-32	16.78	21.04	0.00
14.50 MTNN IB 30-SEP-2032	14.50 MTNN IB 30-SEP-2032	30-Sep-22	30-Sep-32	16.04	20.33	0.00
13.50 DANGIFP IB 19-JUL-2032	13.50 DANGIFP IB 19-JUL-2032	19-Jul-22	19-Jul-32	17.02	21.34	0.00
13.80 NMRC II 15-MAR-2033	13.80 NMRC II 15-MAR-2033	21-May-18	15-Mar-33	15.84	20.08	0.01
15.15 GEL UTILITY-SPV (GTD) 28-AUG-2034	15.15 GEL UTILITY-SPV (GTD) 28-AUG-2034	28-Aug-19	28-Aug-34	16.52	21.19	0.03
13.25 LFZC II 16-MAR-2042	13.25 LFZC II 16-MAR-2042	10-May-22	16-Mar-42	16.40	19.60	0.00
16.00 FCMB I (PERP)	16.00 FCMB I (PERP)	16-Feb-23	-	16.32	18.66	0.00
15.25 LFZC III 29-MAR-2043	15.25 LFZC III 29-MAR-2043	29-Mar-23	29-Mar-43	16.46	20.65	0.00

www.cowryasset.com



www.cowryasset.com